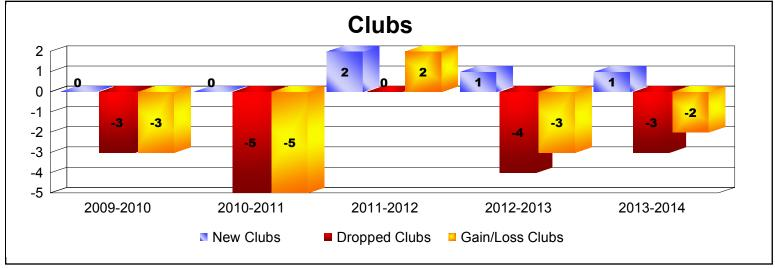
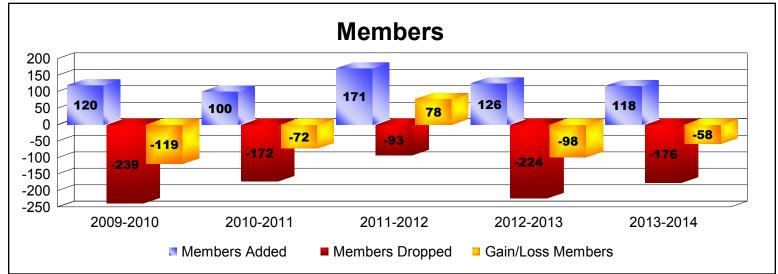
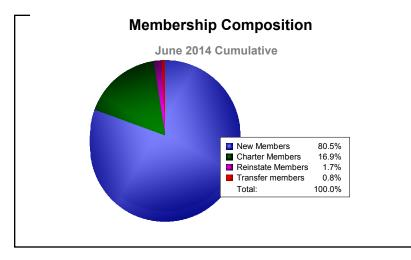
District 118 K

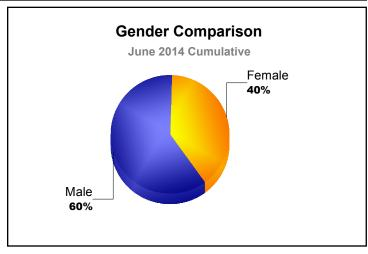
As of June 2014 Cumulative

Year	New Clubs	Dropped Clubs	Gain/ Loss Clubs	New Members	Charter Members	Reinstate Members	Transfer Members	Total Member Added	Total Members Dropped	Gain/ Loss Members
2009-2010	0	-3	-3	92	5	15	8	120	-239	-119
2010-2011	0	-5	-5	89	0	2	9	100	-172	-72
2011-2012	2	0	2	84	55	27	5	171	-93	78
2012-2013	1	-4	-3	63	25	33	5	126	-224	-98
2013-2014	1	-3	-2	95	20	2	1	118	-176	-58
Average	1	-3	-2	85	21	16	6	127	-181	-54









MBR0065 Page 1 of 1 9/2/2014 12:32:53PM